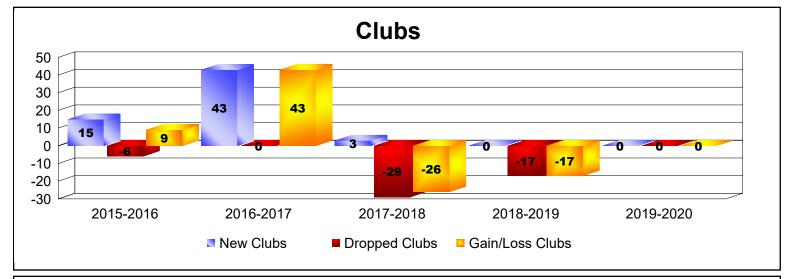
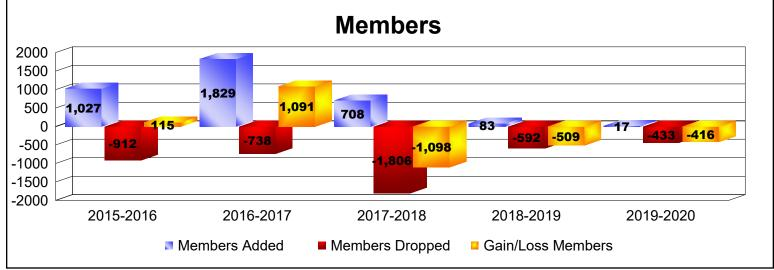
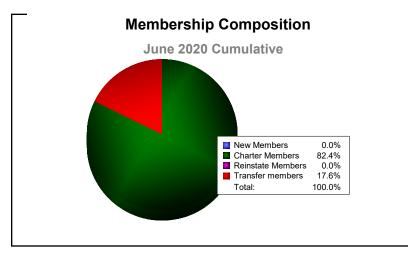
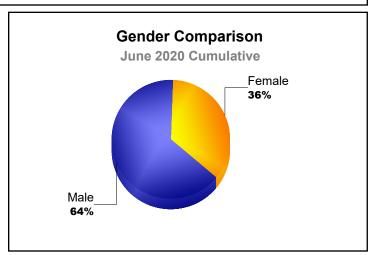
District 383 As of June 2020 Cumulative

Year	New Clubs	Dropped Clubs	Gain/ Loss Clubs	New Members	Charter Members	Reinstate Members	Transfer Members	Total Member Added	Total Members Dropped	Gain/ Loss Members
2015-2016	15	-6	9	470	518	28	11	1027	-912	115
2016-2017	43	0	43	532	1278	13	6	1829	-738	1091
2017-2018	3	-29	-26	318	284	83	23	708	-1806	-1098
2018-2019	0	-17	-17	52	22	3	6	83	-592	-509
2019-2020	0	0	0	0	14	0	3	17	-433	-416
Average	12	-10	2	274	423	25	10	733	-896	-163









MBR0065 Page 1 of 1 7/7/2020 3:45:26AM